





SUGGESTED APPLICATIONS

- · General area and flood lighting
- Building facades
- · Pedestrian walkways
- · Signage, monuments

FEATURES

- Maximize jobsite versatility with five size options
- Power & CCT selectable technology
- Two mounting options included with each fixture
- · Built-in Photocell or Dusk-to-Dawn Sensor included on all fixtures
- Bronze aluminum housing with glass lens

INPUT VOLTAGE: 120-277V AND 277-480V OPTIONS AVAILABLE

EFFICACY: 150 LPW @ 4000K

CRI: >80

LIFETIME (L70): UP TO 100,000 HOURS

NEMA DISTRIBUTION: WIDE 7X7 OR 7X6

DIMMING: 0-10V, DOWN TO 10%

POWER FACTOR: THD ≤20%

SURGE PROTECTION RATING: 6KV, 2.5KV FOR 30W

POWER CORD: SJOW 18

AWG/1FT



FL-30PCS-KNTR 15W/25W/30W



FL-60PCS-KNTR 40W/50W/60W



FL-100PCS-SFYK 60W/80W/100W



FL-200PCS-SFYK 120W/150W/200W



FL-290PCS-SFYK 200W/240W/290W



















Job Name/Title:	Model #:	Fixture Type:
-----------------	----------	---------------







ITEM SPECIFICATIONS | ORDER INFO

MODEL #	ORDER CODE	UPC	INPUT VOLTAGE	MAX INPUT CURRENT	POWER SELECTABLE WATTAGE	LUMENS @3000K	LUMENS @4000K	LUMENS @5000K	EFFICACY (LPW) @4000K	HID REPLACEMENT WATTAGE	MOUNT Type
					15W	2,025	2,250	2,175	150	60W	
FL-30PCS-KNTR	76850	032886316579	120-277V	0.3A/0.12A	25W	3,375	3,750	3,625	150	100W	KNUCKLE* TRUNNION
					30W	4,045	4,500	4,350	150	120W	
					40W	5,600	6,000	5,800	150	160W	
FL-60PCS-KNTR	76851	32886316586	120-277V	0.6A/0.24A	50W	7,000	7,500	7,250	150	200W	KNUCKLE* TRUNNION
					60W	8,400	9,000	8,700	150	240W	THOMMON
					60W	8,400	9,000	8,700	150	240W	
FL-100PCS-SFYK	76852	32886316593	120-277V	1.0A/0.4A	80W	11,200	12,000	11,600	150	320W	SLIPFITTER* YOKE
					100W	14,000	15,000	14,500	150	400W	
			32886316609 277-480V	77-480V 0.4A/0.23A	60W	8,400	9,000	8,700	150	240W	SLIPFITTER* YOKE
FL-100PCS-SFYK-HV	76853	32886316609			80W	11,200	12,000	11,600	150	320W	
						100W	14,000	15,000	14,500	150	400W
					120W	16,800	18,000	17,400	150	480W	
FL-200PCS-SFYK	76854	32886316616	120-277V	2.0A/0.8A	150W	21,000	22,500	21,750	150	600W	SLIPFITTER* YOKE
					200W	28,000	30,000	29,000	150	800W	
					120W	16,800	18,000	17,400	150	480W	
FL-200PCS-SFYK-HV 76855 32	76855	32886316623	277-480V	0.8A/0.46A	150W	21,000	22,500	21,750	150	600W	SLIPFITTER* YOKE
				200W	28,000	30,000	29,000	150	800W		
FL-290PCS-SFYK 768			886316630 120-277V	/ 2.9A/1.15A	200W	28,000	30,000	29,000	150	800W	
	76856	32886316630			240W	33,600	36,000	34,800	150	960W	SLIPFITTER* YOKE
					290W	40,600	43,500	42,050	150	1,160W	
		857 32886316647	277-480V	1.15A/0.67A	200W	28,000	30,000	29,000	150	800W	SLIPFITTER* Y0KE
FL-290PCS-SFYK-HV	76857				240W	33,600	36,000	34,800	150	960W	
					290W	40,600	43,500	42,050	150	1,160W	

* mount installed

NOTE: Default setting is max wattage at 5000K

NOTES

Dimming-This product is designed to dim with a compatible 0-10V dimming ballast and dimming control. Dimming range 100% down to 0%. Product performance may vary depending on dimmer manufacturer and circuit loading. Visit www. topaz-usa.com/led-dimmer-compatibility for up-to-date dimmer compatibility information.

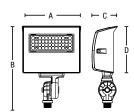
FIVE (5) YEAR LIMITED WARRANTY: SOUTHWIRE COMPANY, LLC: For details visit: https://southwire.com/resources/warranties Specifications are subject to change without prior notice. Replacement wattage shown depends on application and fixture.

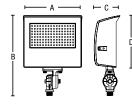
This device complies with Part 15 of the FCC Rules. Operation is subject to the following two conditions: (1) this device may not cause harmful interference, and (2) this device must accept any interference received, including interference that may cause undesired operation.

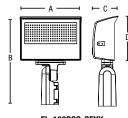
CAN-ICES-0038/MMB-003B

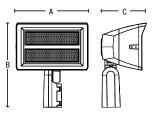


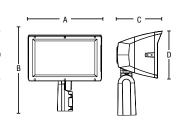












FL-30PCS-KNTR

FL-60PCS-KNTR

FL-100PCS-SFYK FL-100PCS-SFYK-HV

FL-200PCS-SFYK FL-200PCS-SFYK-HV

FL-290PCS-SFYK FL-290PCS-SFYK-HV

DIMENSIONS | WEIGHT

MODEL #	A (IN)	B (IN)	C (IN)	D (IN)	WEIGHT (LBS)	PALLET QUANTITY (PCS)* 48"X 40"X 60"
FL-30PCS-KNTR	6.3	8.7	2.7	5	1.98	240
FL-60PCS-KNTR	7.8	10.6	3.42	6.9	3.62	150
FL-100PCS-SFYK	10	14.3	4	7.4	5.56	80
FL-100PCS-SFYK-HV	10	14.3	4	7.4	5.56	80
FL-200PCS-SFYK	11.2	13.1	7.1	6.6	8.82	64
FL-200PCS-SFYK-HV	11.2	13.1	7.1	6.6	8.82	64
FL-290PCS-SFYK	13.7	14.09	7.95	8.54	12.92	48
FL-290PCS-SFYK-HV	13.7	14.09	7.95	8.54	12.92	48

DLC INFORMATION

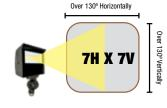
MODEL #	DLC I.D.	DLC CLASSIFICATION	DLC PRIMARY USE
FL-30PCS-KNTR	S-ALSRIP		
FL-60PCS-KNTR	S-3WGJ7Z		
FL-100PCS-SFYK	S-F83LWV		
FL-100PCS-SFYK-HV	S-H4VAQ7	PREMIUM	ARCHITECTURAL FLOOD AND SPOT
FL-200PCS-SFYK	S-PLEXT4	PREIVIIUIVI	LUMINAIRES
FL-200PCS-SFYK-HV	S-5J1AG0		
FL-290PCS-SFYK	S-6Q2HX8		
FL-290PCS-SFYK-HV	S-1LAK2E		

*pallet qtys may vary

NEMA & EPA RATING

MODEL #	NEMA DISTRIBUTION	EPA RATING
FL-30PCS-KNTR		0.3
FL-60PCS-KNTR	7H X 7V	0.45
FL-100PCS-SFYK	VERY WIDE X VERY WIDE	0.62
FL-100PCS-SFYK-HV		0.02

MODEL #	NEMA DISTRIBUTION	EPA RATING
FL-200PCS-SFYK		0.68
FL-200PCS-SFYK-HV	7H X 6V	0.00
FL-290PCS-SFYK	VERY WIDE X WIDE	0.97
FL-290PCS-SFYK-HV		





Job Name/Title:	Model #:	Fixture Type:
555 Hallio, Helo!		1 1/1cu o 1 / poi





Built-in Photocell with On/Off Switch protected by clear waterproof removeable cap Low/Med/Hi Power Selectable Switch and 3000K/4000K/5000K CCT Selectable Switch protected by waterproof removeable cap

Low/Med/Hi Power Selectable Switch and 3000K/4000K/5000K CCT Selectable Switch protected by waterproof removeable cap Dusk-to-Dawn Sensor and Shorting Cap included easily attach to 3-pin receptacle