


Operator's Manual





USA 7514 Alabonson Rd. Houston, TX 77088 ph: 281-999-6900 fax: 281-999-6966 CANADA 75 Saltsman Drive, Unit 5 Cambridge, Ontario N3H 4R7 ph: 519-653-5300 fax: 519-653-5305

NETHERLANDS

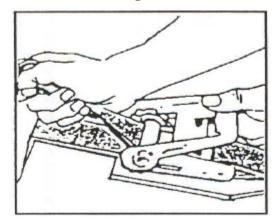
Midden Engweg 21NL-3882TS Putten Netherlands europeansales.com ph: + 31 (0) 85 489 0284

UK

Unit 3 Kempton Road Keytec 7 Business Park Pershore, Worcestershire WR 10 2TA, UK ph: + 44 (0) 1386 556278 fax: + 44 (0) 1386 556776 Weight: 70 lbs / 32 kg


OPERATING THE HOLD-DOWN STRAP

Fig. 1



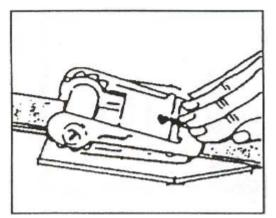
Insert end of strap through slot in ratchet reel and pull until snug.

Fig. 2



Tighten the strap by pumping the handle until secure. A minimum of two turns of webbing should be around the reel after tensioning.

Fig. 3



When straps are tight, put handle down flat to lock and hold the load.

Fig. 4



To release, pull back on handle latch and rotate the handle approximately 180°.

LOADING A PIPE

Fig. 1



Remove handle.





Put Cricket on top of pipe and ratchet strap tightly





Place strap under pipe by rolling pipe.





Put handle through tube sleeve on underside of Cricket.





Put handle in upright position. Using leverage, lift cart up and walk over pipe.

Fig. 7



Continue to pull handle to flip Cricket onto its wheels. Rotate handle 180° as cart repositions.



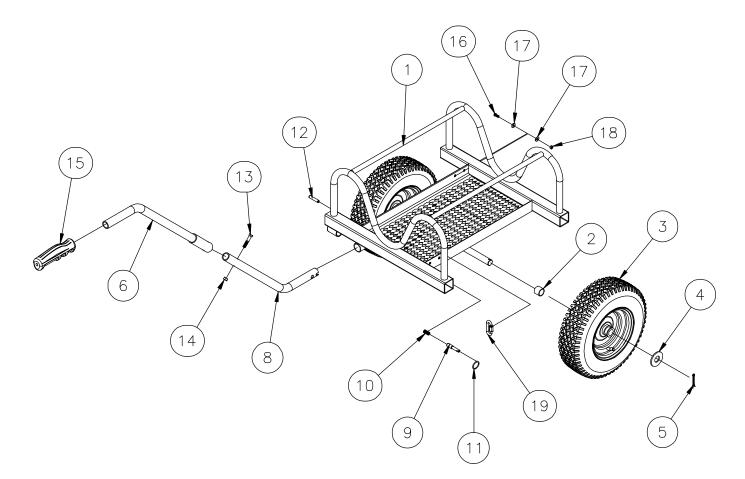
Fig. 8



Replace handle to the original position and secure with plunger pin.

Fig. 5

782699 - CRICKET ASSEMBLY



TIE-DOWN STRAP AND BUCKLE NOT SHOWN (ITEMS 20 AND 21)

21	779111	1	TIE-DOWN STRAP AND HOOK
20	779110	1	TIE-DOWN RACHET BUCKLE
19	779315	1	RAPID LINK
18	772076	1	NUT, INSERT LOCK 1/4-20
17	773020	2	WASHER, FLAT 1/4
16	771046	1	BHCS, 1/4-20 X 3/4
15	779112	1	HANDLE GRIP, BLACK
14	772355	1	NUT, INSERT LOCK 3/8-16
13	771112	1	HHCS, 3/8-16 X 2
12	774090	1	PIN, ROLL 3/8 X 2
11	775110	1	SPLIT RING, 1-1/4
10	776212	1	SPRING, PLUNGER
9	784510	1	PLUNGER
8	782734	1	LOWER HANDLE, CRICKET
6	782733	1	UPPER HANDLE WELDMENT, CRICKET
5	774049	2	COTTER PIN, BRASS 3/16 X 1-1/2
4	773100	2	WASHER, FLAT 1" USS
3	779107		480/400 X PNEUMATIC WHEEL & TIRE
2	782738	2	WHEEL SPACER, CRICKET
1	782730	1	CRICKET FINAL WELDMENT
Item	Part No.	Qty	Description
Parts List			